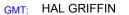


## MONTHLY MEMBERSHIP PROGRESS REPORT

District 26 M1

Results as of: 5/31/2014

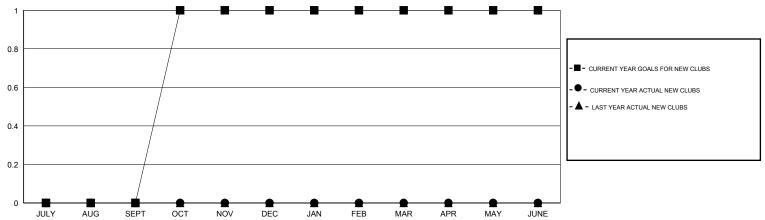


## LOCATION MISSOURI

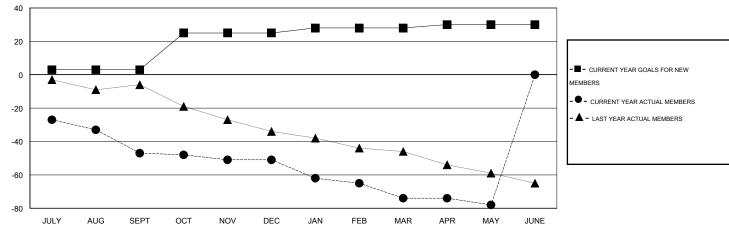
GMT CA 1

		Clubs			Members				
RESULTS FOR 2013-2014					RESULTS FOR 2013-2014				
QUARTER	NEW CLUB GOAL	ACTUAL NEW CLUBS	ACTUAL DROPPED CLUBS	ACTUAL NET GAIN/ LOSS	QUARTER	NEW MEMBER GOAL	ACTUAL TOTAL MEMBERS ADDED	ACTUAL DROPPED MEMBERS	ACTUAL NET GAIN/ LOSS
JULY/AUG/SEPT	0	0	0	0	JULY/AUG/SEPT	3	25	72	-47
OCT/NOV/DEC	1	0	0	0	OCT/NOV/DEC	22	16	20	-4
JAN/FEB/MAR	0	0	0	0	JAN/FEB/MAR	3	22	45	-23
APR/MAY/JUNE	0	0	0	0	APR/MAY/JUNE	2	9	13	-4

## GOALS AND ACTUAL NEW CLUBS CUMULATIVE







DROPPED CLUBS: 0  DROPPED MEMBERS		29 CLUBS OF 46 ADDED 1 OR MORE NEW MEMBERS	GENDER DISTRIBUTION  MALE 949 (78.56%)  FEMALE 259 (21.44%)	
DECEASED  CLUB CANCELLED  OTHER	16 0 134	CLICK HERE FOR HEALTH ASSESSMENT DATA	FAMILY UNIT MEMBERS HEAD OF HOUSEHOLD	171 85
TOTAL	150		NON-HEAD OF HOUSEHOLD	86